

## 2009 Surveillance Report

Louisiana Department of Health and Hospitals
Office of Public Health
Bureau of Family Health

## **TABLE OF CONTENTS**

Preface	1
Acknowledgements	2
PRAMS Methodology	3
Executive Summary	5
Key Terms	6
Maternal Demographics	7
Family Planning	8
Pregnancy Intention	9
Preconception Contraceptive Use	10
Feelings Right Before Pregnancy	11
Previous Pregnancies	12
Preconception Health	13
Preconception Vitamin Usage	14
Postpartum Contraceptive Use	15
Prenatal Care	16
Initiation of Prenatal Care	17
Location of Prenatal Care	19
Features of Prenatal Care Visits	20
Prenatal Dental Care	22
Prenatal Risk Factors	23
Maternal Health Problems During Pregnancy	24
Maternal Tobacco Use	25
Maternal Alcohol Use	26
Maternal Stressors Prior to Delivery	27
Maternal Physical Abuse	28
Infant Care and Infant Health	29
Newborn Experiences	30
Breastfeeding Practices	32
Hospital Practices to Promote Breastfeeding	34
Infant Sleep Behavior	35
Infant Safety Practices and Tobacco Smoke Exposure	36
Infant Care and Supervision	37
Insurance and Income	38
Insurance/Medicaid Use Prior to Pregnancy	39
Insurance/Medicaid Use During Pregnancy and Delivery	40
Income	42
Appendix A: 2009- 2011 PRAMS Phase VI Questionnaire	43
Appendix B: Subgroup Analyses	58
Appendix C: Response Rates	73

#### **Preface**

Since 1997, the Louisiana Pregnancy Risk Assessment Monitoring System (LaPRAMS) has served as a source of vital information needed to improve the health status of mothers and infants in Louisiana. We are pleased to present the 2009 LaPRAMS Surveillance Report, which is a compilation of LaPRAMS results for selected indicators.

LaPRAMS is a population-based survey of women delivering a live-born infant within a given calendar year. LaPRAMS data can be used by program planners, healthcare providers and public health leaders to design, implement and evaluate programs and services relevant to women and infants in Louisiana.

The current report highlights data for births occurring in 2009. In 2009, there were 63,132 live births satisfying the LaPRAMS inclusion criteria, of which 1,792 were sampled. Of this sample, there were 944 respondents, resulting in a 53% overall response rate (weighted). The LaPRAMS 2009 questionnaire is available in Appendix A. In Appendix B, subgroup analyses are presented by age, race, maternal education, marital status, infant birth weight and Medicaid status. More information on sampling design and response rates can be found on pages 3-4 and in Appendix C.

More information about PRAMS can be found at www.cdc.gov/prams or under "Maternal and Child Health" at http://www.dhh.la.gov/index.cfm/page/936.

Adrienne Finley, MPH Louisiana PRAMS Coordinator Maternal and Child Health Program Louisiana Department of Health and Hospitals, Office of Public Health

## Acknowledgements

Special thanks to the following for their collaborative effort on this report:

#### **Project Staff**

Amy Zapata, MPH: Title V Director, Primary Investigator Lyn Kieltyka, PhD, MPH: Lead MCH Epidemiologist Adrienne Finley, MPH: Louisiana PRAMS Coordinator

Ursula Vance: Louisiana PRAMS Data Manager

Shirley Washington: Louisiana PRAMS Data Manager

Tri Tran, MD, MPH: Senior Epidemiologist

#### **Technical Support**

PRAMS Team at Centers for Disease Control and Prevention (CDC) Louisiana Department of Health and Hospitals, Office of Public Health, Maternal and Child Health Epidemiology, Assessment, and Evaluation Unit Louisiana Vital Records Registry Louisiana State Center for Health Statistics

## **PRAMS Methodology**

#### **Sampling**

Birth certificates are the source of the sample in Louisiana. Currently, the strata used in sampling are birth weight and geographic region (urban versus rural parish of residence based on US census data). From program inception through the 2010 birth year, birth weight has been categorized as VLBW (less than 1,500 grams) and normal/low (1,500 grams or more), with over sampling of VLBW. Vital Statistics staff members perform a weekly sample selection from all birth certificates received in a given week. This sampling allows for the placement of infants into the four strata. All infants will be eligible for inclusion in the monthly sampling frame only once. Infants who were either born out-of state, born to an out-of-state resident, or were born more than six months before the sampling date are excluded from the sampling frame. Infants born less than two months before the sampling date are set aside for inclusion in the next sampling frame. In cases of multiple births, the program selects only one infant for inclusion on the sampling frame. On the first Monday of each month, weekly sampling files are merged and the monthly sample is provided to Louisiana PRAMS to begin data collection. Beginning with the 2011 birth year, all birth records will be filed electronically in Louisiana. As part of advances in the new electronic birth registration system, Vital Statistics staff members will perform a monthly sample selection from all birth certificates, thereby replacing the previous weekly sample selection. As part of continued efforts to align MCH program priorities with the collection and analyses of PRAMS data, Louisiana PRAMS shifted the birth weight stratification from very low birth weight and low/normal birth weight to LBW (less than 2,500 grams, including the previously defined strata of VLBW) and normal birth weight (2,500 grams or more) beginning with 2011 births. This shift may help identify modifiable risk factors for small infants, increase overall response rates, as well as increase consistency with the MCH program needs of the state.

#### **Operations**

Each month, a "batch" or sample is imported into the PRAMS tracking software (PRAMTrac). Each batch follows a 90-day cycle of scheduled mailings, which are timed to elicit the best response rates possible. An introductory letter (preletter) is mailed the day after the sample is loaded. On day nine, the survey packet is mailed (mail one) to allow for post office returns due to insufficient or incorrect addresses. The survey packet includes a cover letter, a survey booklet, a question and answer brochure about PRAMS, a resource list of phone numbers for mothers, a postage-paid return envelope and an incentive. The cover letter provides an explanation of the project, the project coordinator's contact information, a local IRB contact person for mothers if they have any questions regarding their rights as participants, and a toll-free number to call in order to complete the survey by phone or to have any questions answered. Currently, a children's music CD is included as an incentive in the first mailing packet. For those mothers whose infants have died, an infant mortality awareness pin is included as an incentive to complete the mailing. A reminder letter (tickler), and second and third survey packets (Mail Two and Mail Three) are mailed on days twenty-one, thirty-five and forty-nine, respectively. As

surveys are returned to the Louisiana PRAMS office, they are logged into the PRAMTrac database. Telephone follow-up begins on day sixty-three and continues until day ninety and is attempted only for those mothers who have not responded by day sixty-three. Several methods are used in order to identify possible phone numbers for those women entering the telephone phase. Additionally, phone calls are attempted at least 15 times, according to protocol, and are made at varying times of the day and evening in order to increase the probability of contacting the sample members.

#### **Data Analysis and Dissemination**

Each year, a state analysis plan is developed by the Louisiana PRAMS Analytic Work Group. This plan is based on the Healthy People 2020 goals and objectives relating to MCH, expressed analytic needs of the Louisiana MCH program, concerns of the Louisiana PRAMS steering committee, and analytic interests of the analysis working group. This plan is ultimately approved jointly by the MCH Management Team and the PRAMS Analytic Work Group. The plan outlines a timeline for work on specific topics and is divided into topic-based analyses and data quality analyses. Additional analyses occur in response to data requests made by MCH Program staff and other researchers. As previously discussed, data dissemination occurs on a statewide and national basis. Current dissemination activities include data presentations at national meetings and articles written in statewide publications. The Louisiana PRAMS Surveillance Report is the project's regular publication. This annual publication reflects the results of data collection for the most recent available year of data.

#### **Special Note about Louisiana PRAMS Response Rates**

It is important to remember that while PRAMS samples potential respondents and data are weighted to be reflective of all Louisiana moms delivering a live-born singleton, twin, or triplet in Louisiana, the Centers for Disease Control and Prevention (CDC) recommends a response rate of at least 65% for data to be considered representative of the population. Because Louisiana did not meet this minimum threshold for 2009 births, data should be interpreted with caution. It is recommended that data be used as a guideline for program activities, understanding that the data represent estimates of population behavior and experiences.

## **Executive Summary**

#### **Family Planning**

- 67% of pregnant moms asserted they were not trying to become pregnant but over half (55%) reported not doing anything to keep from getting pregnant.
- Of the women who reported not engaging in a contraceptive method to prevent an unintended pregnancy, the most common reasons were: they didn't mind becoming pregnant (40%), thought they could not become pregnant at that time (29%), and had a husband or partner who did not desire to use contraception (18%).
- Although 62% of respondents reported never taking a multivitamin prior to becoming pregnant, the majority of all respondents (70%) reported at least hearing about folic acid and its benefits

#### **Prenatal Care**

- Greater than three-fourths (84%) of mothers responded that they received prenatal care during the first trimester and less than 2% of mothers responded not receiving any prenatal care throughout their pregnancy.
- Most women reported receiving prenatal care through a hospital clinic or HMO (67%) and 60% reported receiving supplemental nutrition assistance through the WIC program.
- 69% of women reported receiving a HIV test while 12% did not know; On the other hand, 89% of women who received HIV counseling, responded that they received a HIV test.

#### **Prenatal Risk Factors**

- The top three health complaints reported during pregnancy were: severe nausea (36%), kidney/bladder infection (24%), and pre-term labor (21%).
- 35% of women reported smoking in the last 2 years. Slightly fewer women reported smoking three months before pregnancy (31%). Only 14% of women smoked cigarettes during the last 3 months of pregnancy, however, 22% of women reported currently smoking cigarettes.
- Most women (66%) reported consuming an alcoholic beverage in the last 2 years, 53% reported consuming an alcoholic beverage 3 months prior to pregnancy and more than 7% consumed at least one drink during the last 3 months of pregnancy.

#### **Infant Care and Infant Health**

- 95% of mothers took their infant to a practitioner within the first week of birth to have an exam as a part of a "Well Baby" check-up.
- Only 63% of women reported breastfeeding their infant any time after delivery and of the mothers who chose not to breastfeed, 48% reported they did not want to.
- Over half (60%) of respondents reported that their new baby is put to sleep most often on his/her back.
- 8% of mothers responded that their new baby is exposed to smoke at least for an hour daily.

#### **Insurance and Income**

- 43% reported the insurance type before pregnancy was mainly paid by their job or that of a husband, partner, or parents. While those who checked Medicaid or LaMoms were about a third of respondents (28%).
- 86% of mothers relied on only one source of insurance for prenatal care and delivery; the most common insurance plan used was Medicaid/LaMoms.
- Most women reported that their total household income before taxes was either less than \$10,000/yr (29%) or greater than \$50,000/yr (27.2%), with 2-3 people (62.1%), including themselves, depending on this income.

## **Key Terms**

#### **Maternal Race**

Non-Hispanic White Non-Hispanic Black Other (including: American Indian, Japanese, Filipino, Hawaiian, other non-White, other Asian, and Hispanic)

## **Maternal Age (in years)**

Less than 20 (<20) 20-29 30 and older (30+)

#### **Maternal Education**

Less than High School (<HS) High School Graduate (HS) More than High School (HS+)

#### **Marital Status**

Married Other (including: Never married, separated, widowed, and divorced)

#### **Medicaid Coverage**

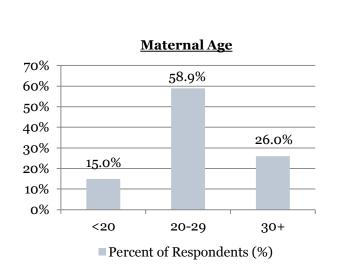
At Preconception At Delivery Neither

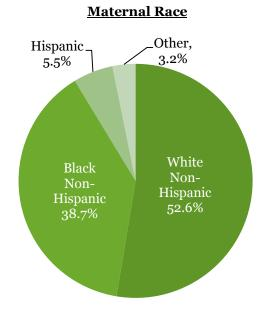
#### **Infant Birth Weight**

Low Birth Weight (LBW) Normal Birth Weight (NBW)

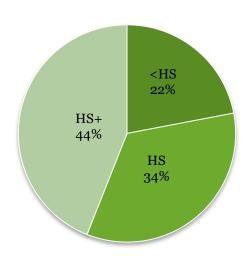
## **Maternal Demographics**

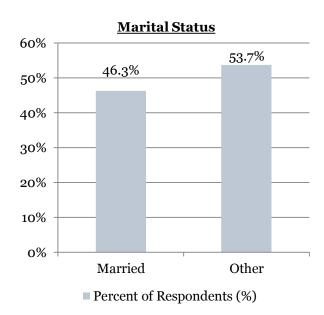
Maternal demographic characteristics, including maternal age, race, ethnicity, education, and marital status were obtained from the birth certificate as part of the national PRAMS agreement. All other information came from maternal self-report on the PRAMS questionnaire.





#### **Maternal Education**





## **Family Planning**



"All mothers or soon to be mothers should have a plan before getting pregnant"

LaPRAMS 2009 respondent

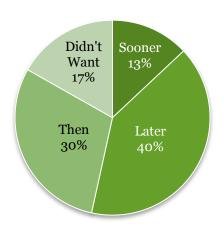
## **Pregnancy Intention**

#### PRAMS asks (Q14):

Thinking back to *just before* you got pregnant with your *new* baby, how did you feel about becoming pregnant.

### Feelings about pregnancy

	Percent (%)	95% CI
Sooner Later Then Didn't want	13.0 40.4 29.7 16.8	{10.3, 15.7} {36.3, 44.4} {26.0, 33.4} {13.7, 19.8}
		n = 919




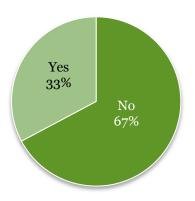
Mothers who wanted to be pregnant *sooner* or *then* represent an <u>intended</u> pregnancy (43%); those who wanted to be pregnant *later* or *did not want* to be pregnant represent an <u>unintended</u> pregnancy (57%).

#### PRAMS asks (Q15):

When you got pregnant with your new baby, were you trying to get pregnant?

Trying to become pregnant



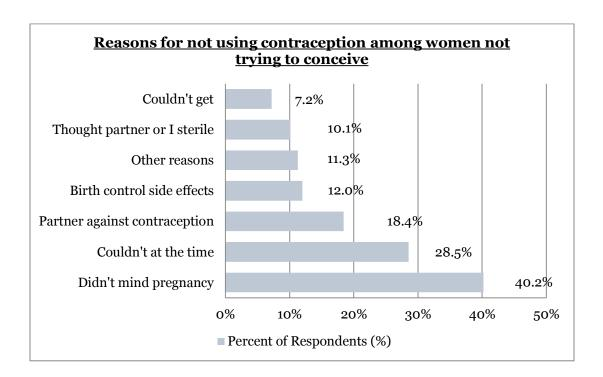


## **Prior Contraception Use**

Of the 67% of mothers who reported not trying to get pregnant, 55% reported not using contraception to prevent an unintended pregnancy. (Q16 not shown)

#### PRAMS asks (Q17):

What were your or your husband's or partner's reasons for not doing anything to keep from getting pregnant?

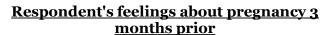


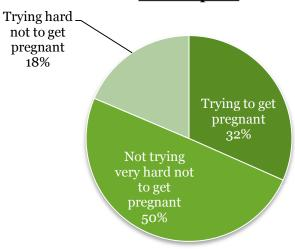
The most common reasons for not using a contraceptive method included: they didn't mind becoming pregnant (40%), thought they could not become pregnant at that time (29%), and had a husband or partner who did not desire to use contraception (18%).

## **Feelings Right Before Pregnancy**

#### **PRAMS asks (Q66/Q67):**

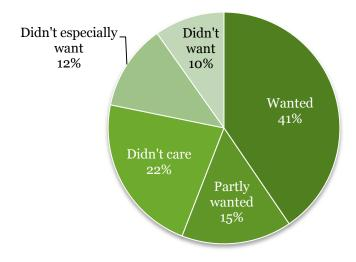
Which of the following statements best describes you during the *3 months before* you got pregnant with your new baby?





While 18% of respondents reported actively trying not to become pregnant, 41% of them felt that their partner desired this pregnancy 3 months before they became pregnant with their new baby.

#### Partner's feelings about pregnancy 3 months prior



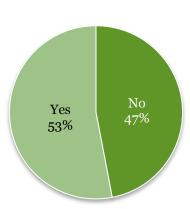
## **Previous Pregnancies**

#### PRAMS asks (Q11):

Before *you* got pregnant with your new baby, did you ever have any other babies who were born alive?

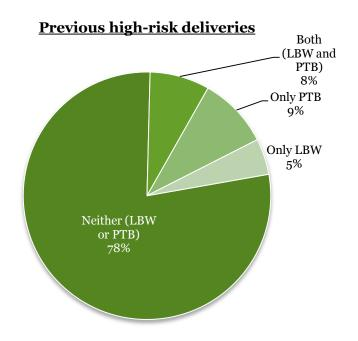
# Percent (%) 95% CI No 47.0 {42.9, 51.0} Yes 53.0 {48.9, 57.0} n = 925

## **Previous live births**



#### PRAMS asks (Q12-Q13):

- Did the baby born *just before* your new one weigh *more* than 5 pounds, 8 ounces (2.5 kilos) at birth?
- Was the baby *just before* your new one born *more* than 3 weeks before its due date?



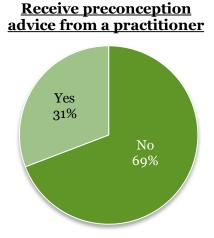
Out of the 469 respondents who have had a previous live birth, 22% reported that birth to be high-risk due to Low Birth Weight (LBW), Preterm Birth (PTB), or both.

## **Preconception Health**

#### PRAMS asks (Q8):

*Before* you got pregnant with your new baby, did a doctor, nurse, or other health care worker talk with you about how to prepare for a healthy pregnancy and baby?

	Percent (%)	95% CI
No Yes	69.2 30.8	{65.4, 73.0 } {26.9, 34.5 }
		n = 922



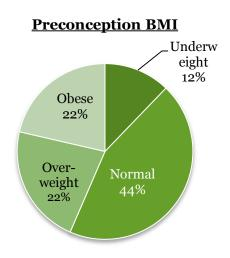
The majority of mothers who recently reported having a baby did not receive any information from a health practitioner about proper preparation for pregnancy before becoming pregnant.

#### PRAMS asks (Q5/Q6):

Q5: Just before you got pregnant with your new baby, how much did you weigh?

Q6: How tall are you without shoes?

	Percent (%)	95% CI
Underweight (<18.5)	12.2	{9.5,14.8}
Normal (18.5-24.9)  Overweight (25-29.9)	44.3 22.1	{40.3, 48.3 } {18.7, 25.4}
Obese (30.0+)	21.4	{18.0, 24.6}
		n = 944



The Body Mass Index (BMI) scale combines height and weight to determine a more accurate gauge of an individuals' actual size. Almost half (44%) of women were overweight or obese prior to becoming pregnant.

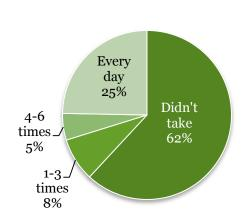
## **Preconception Vitamin Usage**

## PRAMS asks (Q3):

During the *month before you* got pregnant with your new baby, how many times a week did you take a multivitamin, a prenatal vitamin, or a folic acid vitamin?

# Preconception multivitamin use

	Percent (%)	95% CI
Didn't take 1-3 times/week 4-6 times/week Every day/week	61.9 8.3 5.1 24.7	{58.0, 65.8 } {6.0, 10.5 } {3.3, 6.8 } {21.2, 28.0 }
		n = 938



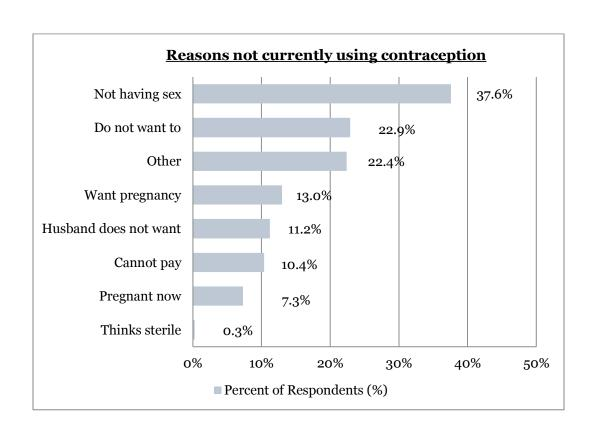
Multivitamins are pills that contain many different vitamins and minerals. Although 62% of respondents reported never taking a multivitamin prior to becoming pregnant, the majority of all respondents (70%) reported at least hearing about folic acid and its benefits. (PRAMS Q27)

## **Postpartum Contraception Use**

**PRAMS asks (Q63/Q64):** Are you or your husband or partner doing anything *now* to keep from getting pregnant? (*Note:* infants are 2-6 months of age at time of survey)

	Percent (%)	95% CI
No Yes	13.3 86.7	{10.4, 16.0} {83.9, 89.5}
		n = 0.18

13% of women reported that neither they nor their partner were practicing any method to keep from getting pregnant. Out of these respondents, the most common responses were: they were practicing abstinence, did not want to, and the reason was otherwise not listed.



## **Prenatal Care**



"I had the best care possible but still lost triplets. I believe all mothers to be should have free prenatal care."

LaPRAMS 2009 respondent

## **Initiation of Prenatal Care**

## PRAMS asks (Q18):

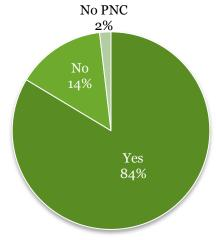
How many weeks or months pregnant were you when you had your first visit for prenatal care? Do not count a visit that was only for a pregnancy test or only for W.I.C.

\*Recoded to represent mothers who began <u>prenatal care during the 1<sup>st</sup> trimester (1<sup>st</sup> 3 months of pregnancy)</u>.

	Percent (%)	95% CI
2 <sup>nd</sup> & 3 <sup>rd</sup> trimester	14.5	{11.5, 17.5}
1 <sup>st</sup> trimester	83.6	{80.4, 86.7}
No PNC	1.9	{0.6110, 3.0}

n = 931

## Began prenatal care in 1st trimester

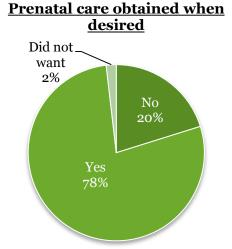


Greater than three-fourths (84%) of mothers responded that they received prenatal care during the first trimester and less than 2% of mothers responded not receiving any prenatal care throughout their pregnancy.

#### PRAMS asks (Q20):

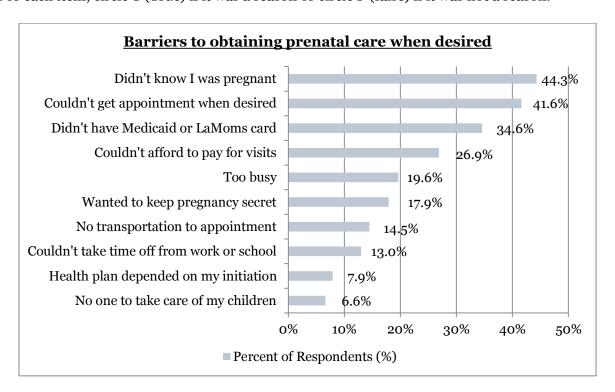
Did you get prenatal care as early in your pregnancy as you wanted?

_	Percent (%)	95% CI
No Yes Did not want	20.2 78.0 1.8	{16.8,23.4} {74.5, 81.4} {0.6, 3.0}
		n = 936



#### PRAMS asks (Q21):

Did any of these things keep you from obtaining prenatal care at all or as early as you wanted? For each item, circle T (True) if it was a reason or circle F (false) if it was not a reason.

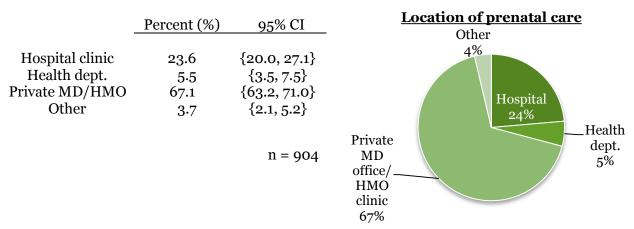


The majority of women (78%) received prenatal care when desired. For those who did not, the three most common reasons were: did not know they were pregnant, inability to obtain an appointment when desired, and did not have a Medicaid or LaMoms card.

#### **Location of Prenatal Care**

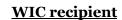
#### PRAMS asks (Q22):

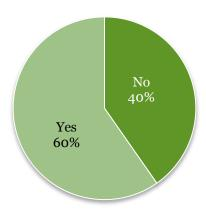
Where did you go most of the time for your prenatal visits? Do not include visits for WIC.



#### PRAMS asks (Q28):

During *your most recent* pregnancy, were you on WIC (the Special Supplemental Nutrition Program for Women, Infants, and Children)?



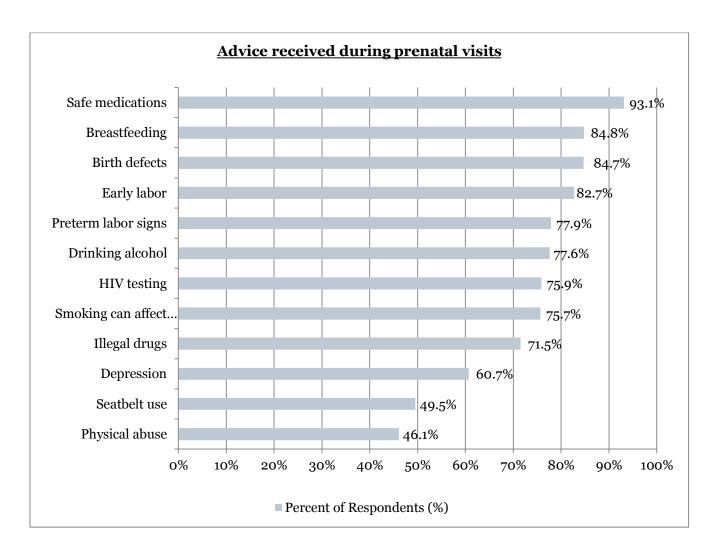


67% of respondents reported receiving prenatal care through a private MD or HMO; 60% reported receiving supplemental nutrition assistance through the WIC program.

#### **Features of Prenatal Care Visits**

#### PRAMS asks (Q24):

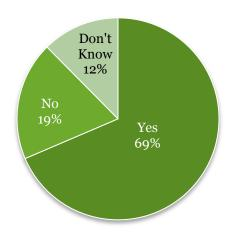
During any of your prenatal care visits did a doctor, nurse, or other health care worker talk with you about any of the things listed below?

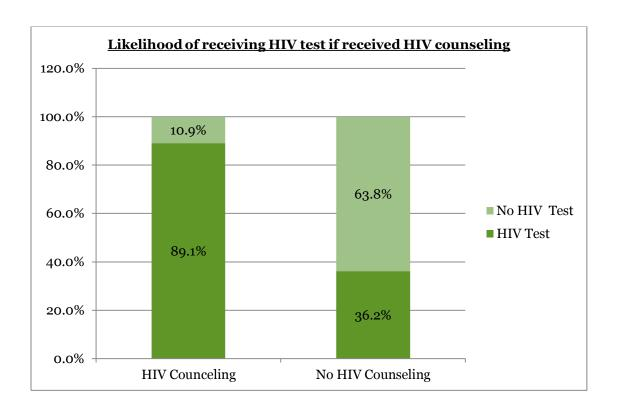


Over 90% of women responded receiving information on Safe Medications (93%). On the other hand, less than half of women reported discussing Physical Abuse (46%) and Seatbelt Use (49%) in their prenatal care visits.

#### **Tested for HIV**

**PRAMS asks (Q26):** At any time during *your most recent* pregnancy or delivery, did you have a test for HIV (the virus that causes AIDS)?





69% of women reported receiving a HIV test; however, results varied greatly depending on receipt of HIV counseling. 89% of women reported receiving HIV counseling and testing, yet only 36% of women who did not receive counseling were tested for HIV. (PRAMS Q24j)

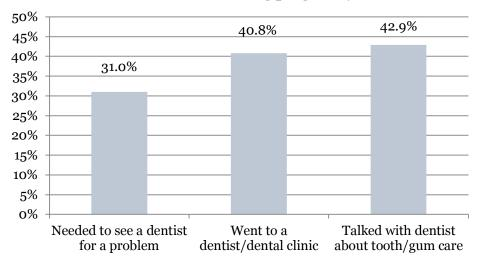
## **Prenatal Dental Care**

## PRAMS asks (Q70):

This question is about the care of your teeth during your *most recent* pregnancy. For each item, circle Y (Yes) if it is true or circle N (No) if it is not true.

	Percent (%)	95% CI	n
Needed to see a dentist for a problem	31.0 40.8	{27.1, 34.9} {36.7, 44.8}	894 901
Went to a dentist/dental clinic			
Talked with dentist about tooth/gum care	42.9	{38.7, 46.9}	893

## **Dental care during pregnancy**



## **Prenatal Risk Factors**




"Moms need to know what smoking and drinking and doing drugs during their pregnancy can do to their babies, a lot of moms think it's harmless"

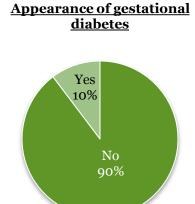
LaPRAMS 2009 respondent

## **Maternal Health Problems during Pregnancy**

#### PRAMS asks (Q29):

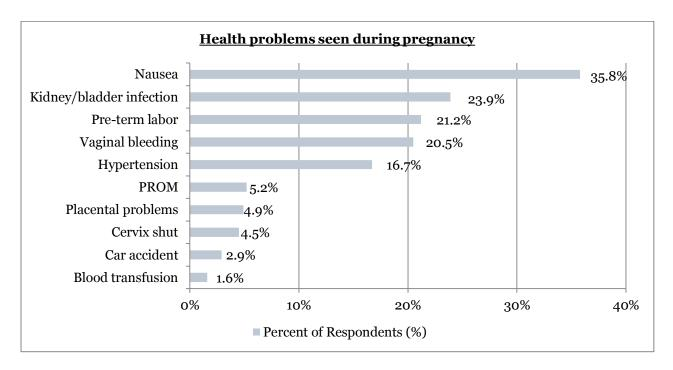
During *your most recent* pregnancy, were you told by a doctor, nurse, or other health care worker that you had gestational diabetes (diabetes that started during *this* pregnancy)?





#### PRAMS asks (Q30):

Did you have any of the following problems during *your most recent* pregnancy? For each item, circle Y (Yes) if you had the problem or circle N (No) if you did not.



The top three health problems reported during pregnancy: severe nausea (36%), kidney/bladder infection (24%), and pre-term labor (21%).

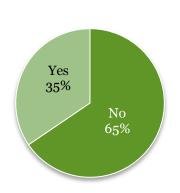
#### **Maternal Tobacco Use**

#### PRAMS asks (Q31):

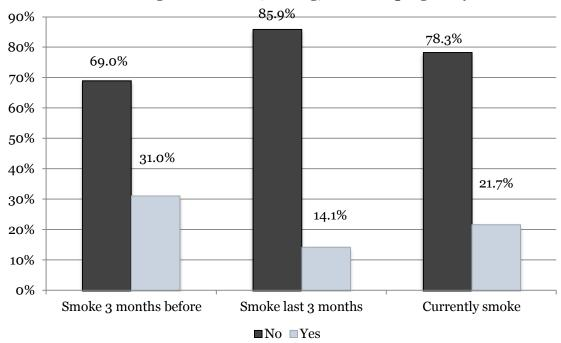
Have you smoked any cigarettes in the past 2 years?

# Percent (%) 95% CI No 65.5 {61.7, 69.3 } Yes 34.5 {30.6, 38.2} n = 919

## **Smoked any cigarettes**



#### Smoking status before, during, and after pregnancy



35% of women reported smoking in the last 2 years. Slightly fewer women reported smoking three months before pregnancy (31%). 14% of women smoked cigarettes during the last 3 months of pregnancy; however, 22% of women reported currently smoking cigarettes at the time of the survey. (Q32, Q33, & Q35)

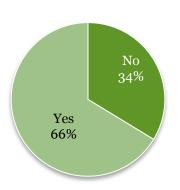
#### **Maternal Alcohol Use**

#### PRAMS asks (Q37):

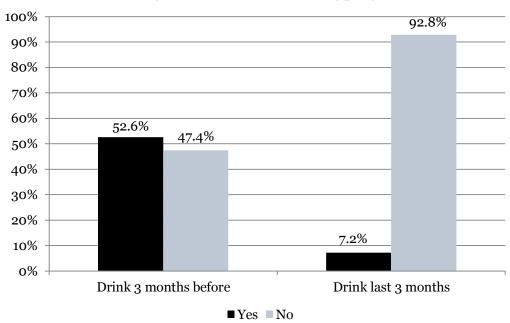
Have you had any alcoholic drinks in the *past 2 years*? A drink is 1 glass of wine, wine cooler, can or bottle of beer, shot of liquor, or mixed drink.

	Percent (%)	95% CI
No Yes	33·7 66.3	{29.7, 37.6} {62.3, 70.2}
		n = 918

## Consumed alcohol in past 2 years



#### **Drinking status before and during pregnancy**

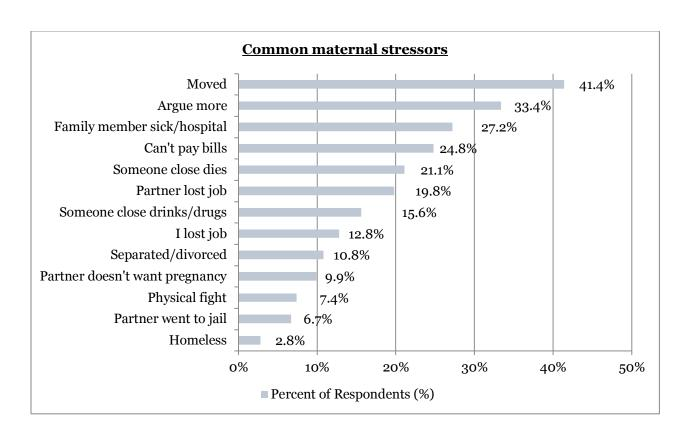


More than half of the women (66%) reported consuming an alcoholic beverage in the last 2 years, 53% reported consuming an alcoholic beverage 3 months prior to pregnancy and more than 7% consumed at least one drink during the last 3 months of pregnancy. (Q38a & Q39a)

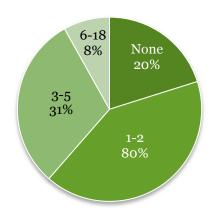
#### **Maternal Stressors Prior to Delivery**

#### PRAMS asks (Q40):

This question is about things that may have happened during the *12 months before* your new baby was born. For each item, circle Y (Yes) if it happened to you or circle N (No) if it did not. (It may help to look at the calendar when you answer these questions.)



#### **Number of maternal stressors**

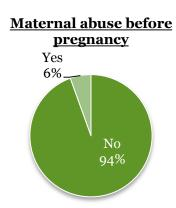


80% of respondents reported experiencing at least one stressor during the 12 months before their baby was born. The top three maternal stressors experienced were: moving, more arguments with husband/partner, and a family member was sick or hospitalized.

## **Physical Abuse Before and During Pregnancy**

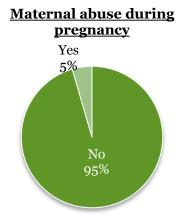
#### PRAMS asks (Q42):

During the 12 months before you got pregnant with your new baby, did your husband or partner push, hit, slap, kick, choke, or physically hurt you in any other way?

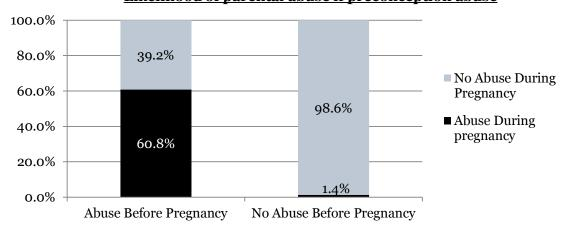


#### PRAMS asks (Q43):

During *your most recent* pregnancy, did your husband or partner push, hit, slap, kick, choke, or physically hurt you in any other way?



#### Likelihood of parental abuse if preconception abuse



61% of women who were abused before pregnancy indicated the abuse continued during pregnancy.

## **Infant Care and Infant Health**



"Breastfeeding really does make babies, so much healthier. My son never cries, is always happy, and doesn't have any health problems."

LaPRAMS 2009 respondent

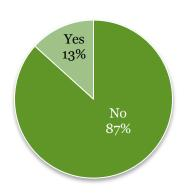
## **Newborn Experiences**

## PRAMS asks (Q49):

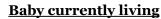
After your baby was born, was he or she put in an intensive care unit?

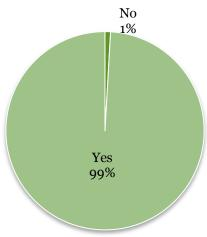
	Percent (%)	95% CI
No Yes	86.7 13.3	{84.0, 89.2} {10.7, 15.9}
		n = 921

## Placement in intensive care unit



# **PRAMS asks (Q51):** Is your baby alive now?

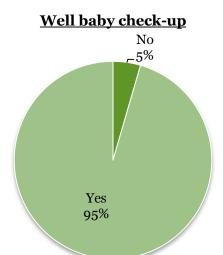




13% of respondents stated that their baby needed to be placed in intensive care and 10 out of 1000 mothers lost their infant after pregnancy.

**PRAMS asks (Q62):** Was your new baby seen by a doctor, nurse, or other health care worker for a *one week check-up* after he or she was born?

	Percent (%)	95% CI
No Yes	4.5 95.5	{2.8, 6.1} {93.8, 97.1}
		n = 804



95% of mothers took their infant to a practitioner within the first week of birth to have an exam as a part of a "Well Baby" check-up.

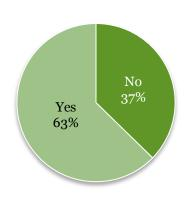
## **Breastfeeding Practices**

#### PRAMS asks (Q53):

Did you ever breastfeed or pump breast milk to feed your new baby after delivery even for a short period of time?

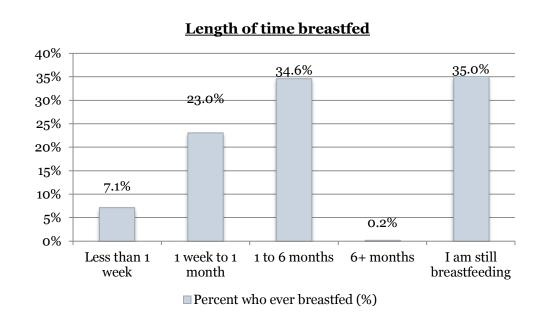
	Percent (%)	95% CI
No Yes	37·3 62.7	{33.2, 41.3} {58.6, 66.7}
		n = 825

#### **Ever breastfeed new baby**



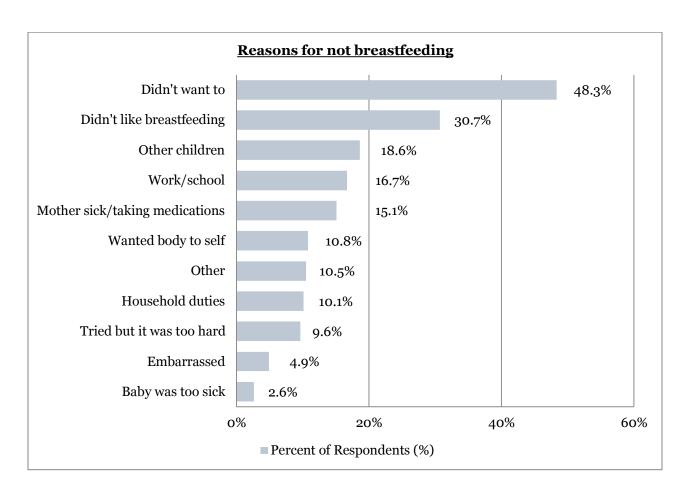
#### PRAMS asks (Q56):

How many weeks or months did you breastfeed or pump milk to feed your baby?



Only 63% of women reported breastfeeding their infant any time after delivery. Although less than 1% of women reported breastfeeding at 6+ months, 35% of women reported still breastfeeding at the time of the interview.

**PRAMS asks (Q54):** What were your reasons for not breastfeeding your new baby?

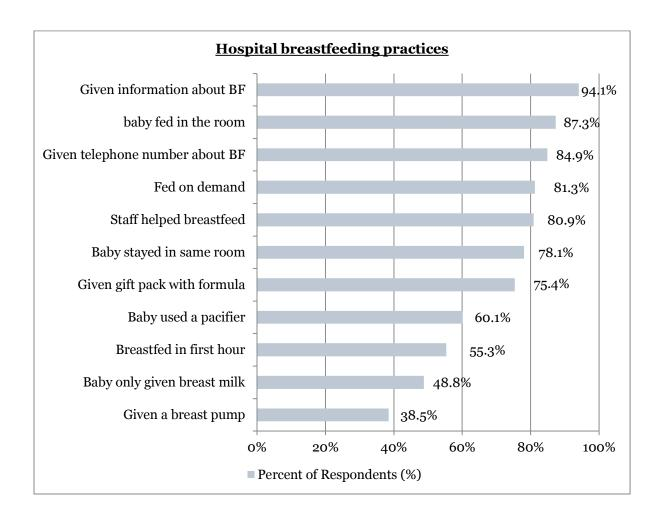


Of the mothers who chose not to breastfeed, most reported they did not want to (48%).

## **Hospital Practices to Promote Breastfeeding**

#### PRAMS asks (Q57):

This question asks about things that may have happened at the hospital where your new baby was born. For each item, circle Y (Yes) if it happened or circle N (No) if it did not happen.

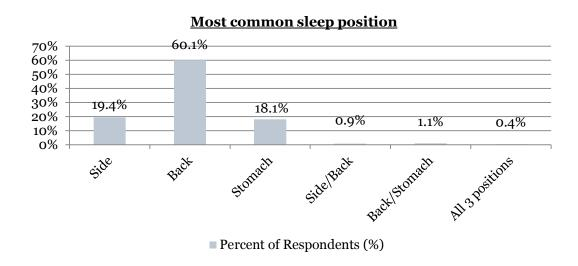


While in the hospital where their new baby was born, mothers were most likely to receive information about breastfeeding (94%) and feed the baby in their room (87%). However, they were least likely to be given a breast pump (39%) or feed their baby breast milk exclusively (49%).

## **Infant Sleep Behavior**

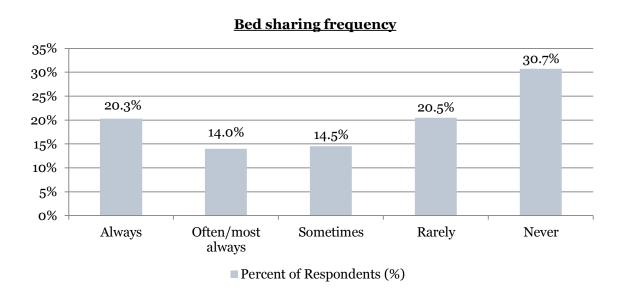
### PRAMS asks (Q59):

In which *one* position do you <u>most often</u> lay your baby down to sleep now?



### PRAMS asks (Q60):

How often does your new baby sleep in the same bed with you or anyone else?



Over half (60%) of respondents reported that their new baby is put to sleep most often on his/her back. Although 31% of mothers responded that they *never* placed their baby in a bed with someone, 20% of mothers responded that their new baby *always* sleeps in the same bed with someone else.

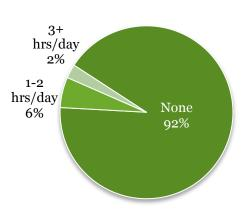
## **Infant Safety Practices and Tobacco Smoke Exposure**

### PRAMS asks (Q77):

About how many hours a day, on average, is your new baby in the same room with someone who is smoking?

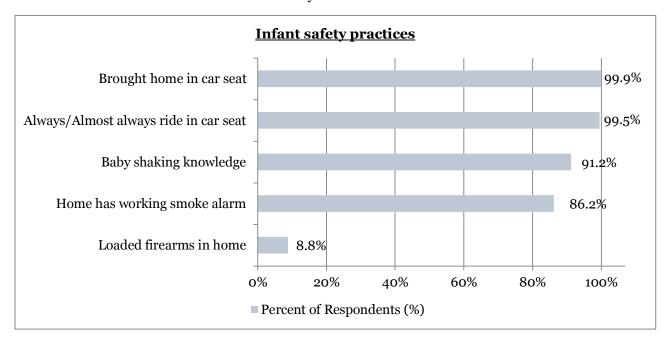
	Percent (%)	95% CI
None 1-2 hrs/day 3+ hrs/day	91.8 5.7 2.6	{89.4, 94.1} {3.6, 7.6 } {1.1, 3.9}
		n = 792

### **Hours exposed to smoke**



### PRAMS asks (Q72):

Listed below are some statements about safety.



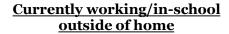
8% of mothers responded that their new baby is exposed to smoke at least for an hour daily. On the other hand, most women practice safety precautions with their new baby including always or almost always placing them in a car seat when in a vehicle and owning a working smoke alarm in their home.

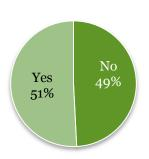
## **Infant Care and Supervision**

### PRAMS asks (Q75):

Are you currently in school or working outside the home?

	Percent (%)	95% CI
No Yes	49.2 50.8	{45.0, 53.4} {46.5, 54.9}
		n = 794

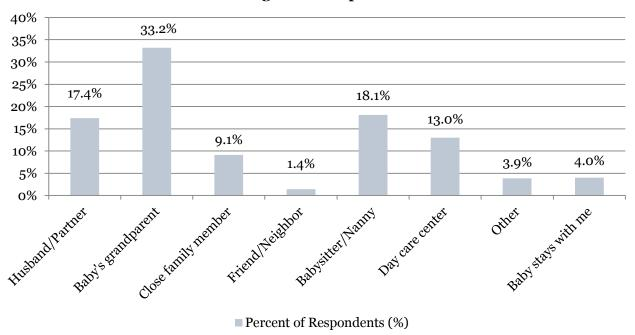




### PRAMS asks (Q76):

Which *one* of the following people spends the most time taking care of your new baby when you go to work or school?

### Infant caregiver when parent at work



51% of mothers have returned to work or school outside of the home. One-third (33%) of them stated that the baby's grandparent is the single most frequent caregiver for the infant during this time.

# **Insurance and Income**



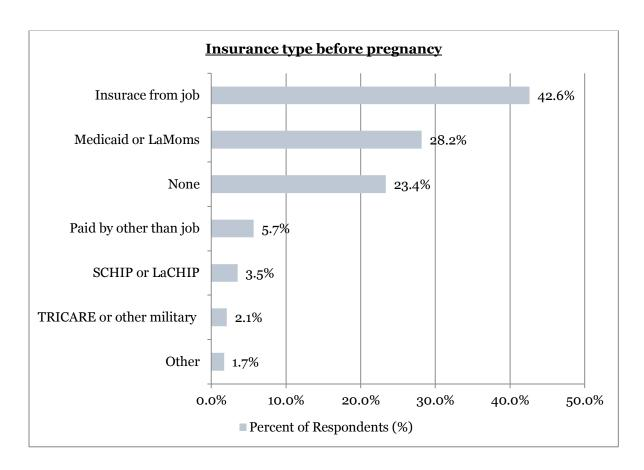
"I feel that I had a great outcome because I had insurance and access to healthcare"

LaPRAMS 2009 respondent

### **Insurance/Medicaid Use Prior to Pregnancy**

### PRAMS asks (Q2):

During the *month before* you got pregnant with your new baby, were you covered by any of these health insurance plans? (Check <u>all</u> that apply)

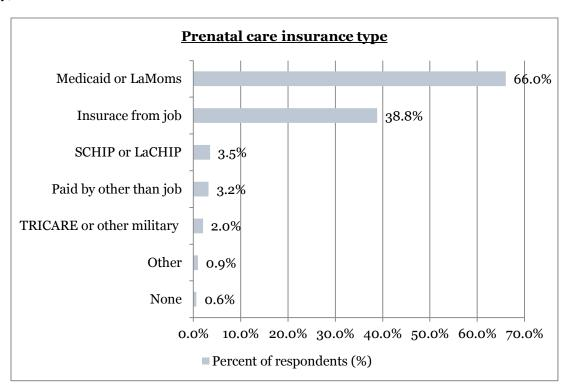


43% of women reported that the insurance type before pregnancy was mainly paid by their job or that of a husband, partner, or parents. While those who checked Medicaid or LaMoms were slightly less than the third of respondents (28%).

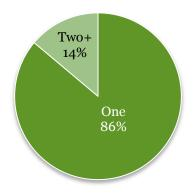
## Insurance/Medicaid during Pregnancy and Delivery

### PRAMS asks (Q23):

Did any of these health insurance plans help you pay for your *prenatal care*? (Check <u>all</u> that apply)



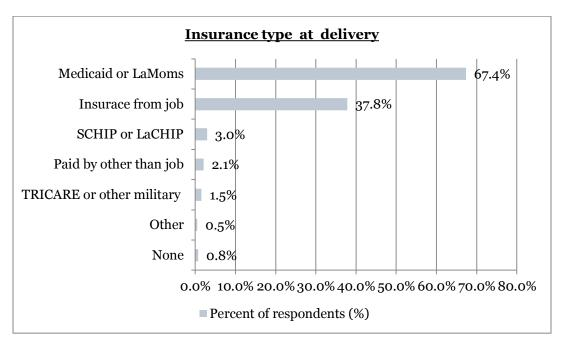
### **Number of sources for PNC**



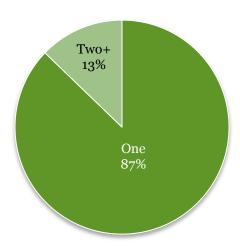
86% of women had one insurance plan paying for prenatal care; the majority (66%) was covered by Medicaid or LaMoms. While 39% had insurance coverage from a job.

PRAMS asks (Q48):

Did any of these health insurance plans help you pay for the *delivery* of your new baby? (Check <u>all</u> that apply)



### Number of sources at delivery



87% of mothers relied on only one source of insurance at delivery; the most common insurance plans used were Medicaid/LaMoms and Insurance from a job.

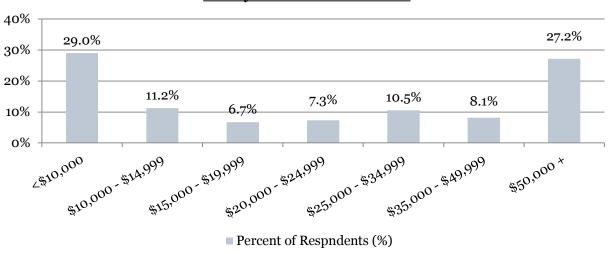
### **Income**

### PRAMS asks (Q78):

During the 12 months before your new baby was born, what was your yearly total household income before taxes? Include your income, your husband's or partner's income, and any other income you may have received. Check one answer.

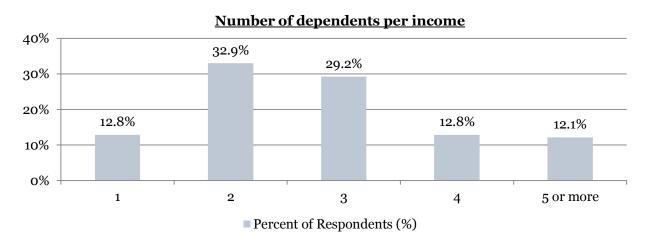
\*Note: 8% (n=75) of all respondents did not answer this question.

#### Yearly income before taxes



#### PRAMS asks (072):

During the 12 months before your new baby was born, how many people, including yourself, depended on this income?



Most women reported that their total household income before taxes was either less than \$10,000/yr (29%) or greater than \$50,000/yr (27.2%) with 2-3 people (62.1%), including themselves, depending on this income.

# Appendix A: 2009 PRAMS Questionnaire

Please mark your answers. Follow the directions included with the questions. If no directions are presented, check the box next to your answer or fill in the blanks. Because not all questions will apply to everyone, you may be asked to skip certain questions.

#### BEFORE PREGNANCY

First, we would like to ask a few questions about *you* and the time <u>before</u> you got pregnant with your new baby.

 At any time during the 12 months before you got pregnant with your new baby, did you do any of the following things? For each item, circle Y (Yes) if you did it or circle N (No) if you did not.

	No	Yes
a.	I was dieting (changing my eating	
	habits) to lose weight N	Y
b.	I was exercising 3 or more days	
	of the week N	Y
c.	I was regularly taking prescription	
	medicines other than birth control N	Y
d.	I visited a health care worker to	
	be checked or treated for diabetes N	Y
e.	I visited a health care worker to	
	be checked or treated for high	
	blood pressure N	Y
f.	I visited a health care worker to	
	be checked or treated for depression	
	or anxiety N	Y
g.	I talked to a health care worker	
-	about my family medical history N	Y
h.	I had my teeth cleaned by a dentist	
	or dental hygienistN	Y

2.	with	ing the month before you got pregnant i your new baby, were you covered by of these health insurance plans?
		Check <u>all</u> that apply
	0 0000	Health insurance from your job or the job of your husband, partner, or parents Health insurance that you or someone else paid for (not from a job) Medicaid or LaMoms TRICARE or other military health care SCHIP or LaCHIP Other source(s)  Please tell us:
		I did not have any health insurance before I got pregnant
3.	with wee	ring the <i>month before</i> you got pregnant n your new baby, how many times a k did you take a multivitamin, a natal vitamin, or a folic acid vitamin?
		I didn't take a multivitamin, prenatal vitamin, or folic acid vitamin at all 1 to 3 times a week 4 to 6 times a week Every day of the week  Go to Page 2, Question 5
4.	mul acid	at were your reasons for not taking tivitamins, prenatal vitamins, or folic l vitamins during the <i>month before</i> you pregnant with your new baby?  Check all that apply
		Спеск <u>ап</u> шат арргу
	0000	I wasn't planning to get pregnant I didn't think I needed to take vitamins The vitamins were too expensive The vitamins gave me side effects (such as constipation) Other  Please tell us:

5. Just before you got pregnant with your new baby, how much did you weigh?	<ol> <li>Before you got pregnant with your new baby, did a doctor, nurse, or other health care worker talk with you about any of the things</li> </ol>
Pounds OR Kilos  6. How tall are you without shoes?	listed below? Please count only discussions, not reading materials or videos. For each item, circle Y (Yes) if someone talked with you about it or circle N (No) if no one talked with you about it.
Feet Inches  OR Meters  7. What is your date of birth?  / 19 Month Day Year  8. Before you got pregnant with your new baby, did a doctor, nurse, or other health care worker talk with you about how to prepare for a healthy pregnancy and baby?  No Go to Question 10  Go to Question 9	a. Taking vitamins with folic acid before pregnancy

11. Before you got pregnant with your new baby, did you ever have any other babies who were born alive?  No Yes  Go to Question 14  Yes  12. Did the baby born just before your new one weigh more than 5 pounds, 8 ounces (2.5 kilos) at birth?	16. When you got pregnant with your new baby, were you or your husband or partner doing anything to keep from getting pregnant? (Some things people do to keep from getting pregnant include not having sex at certain times [natural family planning or rhythm] or withdrawal, and using birth control methods such as the pill, condoms, vaginal ring, IUD, having their tubes tied, or their partner having a vasectomy.)
□ No □ Yes	No ☐ Yes → Go to Page 4, Question 18
13. Was the baby just before your new one born more than 3 weeks before his or her due date?	17. What were your reasons or your husband's or partner's reasons for not doing anything to keep from getting pregnant?
☐ No ☐ Yes	Check all that apply  I didn't mind if I got pregnant
The next questions are about the time when you got pregnant with your <i>new</i> baby.	I thought I could not get pregnant at that time I had side effects from the birth control method I was using
14. Thinking back to just before you got pregnant with your new baby, how did you feel about becoming pregnant?  Check one answer	☐ I had problems getting birth control when I needed it ☐ I thought my husband or partner or I was sterile (could not get pregnant at all) ☐ My husband or partner didn't want to use
☐ I wanted to be pregnant sooner ☐ I wanted to be pregnant later ☐ I wanted to be pregnant then ☐ I didn't want to be pregnant then ☐ or at any time in the future	anything  Other → Please tell us:
15. When you got pregnant with your new baby, were you trying to get pregnant?	
No Yes → Go to Page 4, Question 18  Go to Question 16	

11. Before you got pregnant with your new baby, did you ever have any other babies who were born alive?  No Solution 14  Yes  12. Did the baby born just before your new one weigh more than 5 pounds, 8 ounces (2.5 kilos) at birth?	16. When you got pregnant with your new baby, were you or your husband or partner doing anything to keep from getting pregnant? (Some things people do to keep from getting pregnant include not having sex at certain times [natural family planning or rhythm] or withdrawal, and using birth control methods such as the pill, condoms, vaginal ring, IUD, having their tubes tied, or their partner having a vasectomy.)
□ No □ Yes	No ☐ Yes → Go to Page 4, Question 18
13. Was the baby just before your new one born more than 3 weeks before his or her due date?	17. What were your reasons or your husband's or partner's reasons for not doing anything to keep from getting pregnant?
□ No □ Yes	Check all that apply
The next questions are about the time when you got pregnant with your <i>new</i> baby.	☐ I didn't mind if I got pregnant ☐ I thought I could not get pregnant at that time ☐ I had side effects from the birth control method I was using
14. Thinking back to just before you got pregnant with your new baby, how did you feel about becoming pregnant?  Check one answer	☐ I had problems getting birth control when I needed it ☐ I thought my husband or partner or I was sterile (could not get pregnant at all) ☐ My husband or partner didn't want to use
☐ I wanted to be pregnant sooner ☐ I wanted to be pregnant later ☐ I wanted to be pregnant then ☐ I didn't want to be pregnant then or at any time in the future	anything  Other → Please tell us:
15. When you got pregnant with your new baby, were you trying to get pregnant?	
No Yes → Go to Page 4, Question 18  Go to Question 16	

#### DURING PREGNANCY

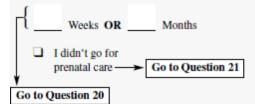
The next questions are about the prenatal care you received during your most recent pregnancy. Prenatal care includes visits to a doctor, nurse, or other health care worker before your baby was born to get checkups and advice about pregnancy. (It may help to look at the calendar when you answer these questions.)

18. How many weeks or months pregnant were you when you were sure you were pregnant? (For example, you had a pregnancy test or a doctor or nurse said you were pregnant.)

Weeks OR Months

I don't remember

19. How many weeks or months pregnant were you when you had your first visit for prenatal care? Do not count a visit that was only for a pregnancy test or only for WIC (the Special Supplemental Nutrition Program for Women, Infants, and Children).



20. Did you get prenatal care as early in your pregnancy as you wanted?

No	
Yes —	Go to Question 22

21. Did any of these things keep you from getting prenatal care at all or as early as you wanted? For each item, circle T (True) if it was a reason that you didn't get prenatal care when you wanted or circle F (False) if it was not a reason for you or if something does not apply to you.

		True	False
a.	I couldn't get an appointment		
	when I wanted one	T	F
b.	I didn't have enough money or		
	insurance to pay for my visits	T	F
C.	I had no transportation to get to		
	the clinic or doctor's office	T	F
d.	The doctor or my health plan		
	would not start care as early		
	as I wanted	T	F
e.	I had too many other things		
	going on	T	F
f.	I couldn't take time off from work		
	or school	T	F
g.	I didn't have my Medicaid or		
	LaMoms card	T	F
h.	I had no one to take care of my		
	children	T	F
i.	I didn't know that I was pregnant	T	F
j.	I didn't want anyone else to know		
	I was pregnant	Т	F
k.	I didn't want prenatal care		F

If you did not go for prenatal care, go to Page 6, Question 27.

22.	pre	nere did you go mos natal care visits? E WIC.	t of the time for your no not include visits  Check one answer	24.	During any of your prenatal care visits, of a doctor, nurse, or other health care wo talk with you about any of the things lis below? Please count only discussions, no reading materials or videos. For each item	rker sted ot
		Health department Private doctor's off	ice or HMO clinic		circle Y (Yes) if someone talked with you about it or circle N (No) if no one talked v you about it.	with
		Other —	➤ Please tell us:	a.	How smoking during pregnancy	Yes
22	D. I			b. c.	could affect my babyN Breastfeeding my babyN How drinking alcohol during	Y
23.		any of these health p you pay for your	prenatal care?	d.	pregnancy could affect my babyN Using a seat belt during my	Y
			Check <u>all</u> that apply	e.	pregnancy	Y
		Health insurance fro or the job of your h		f.	my pregnancy N How using illegal drugs could affect	Y
			at you or someone else	g.	my babyN Doing tests to screen for birth defects	Y
		paid for (not from a Medicaid or LaMor TRICARE or other	-	h.	or diseases that run in my family N The signs and symptoms of preterm labor (labor more than 3 weeks before	Y
		SCHIP or LaCHIP	•	i.	the baby is due)	Y Y
		Other source(s) —	➤ Please tell us:	j.	Getting tested for HIV (the virus that causes AIDS)	Y
		I did not have healt	_	k.	What to do if I feel depressed during my pregnancy or after my baby	
		pay for my prenatal	care	1.	is born	Y
					nusualus or partiers	1

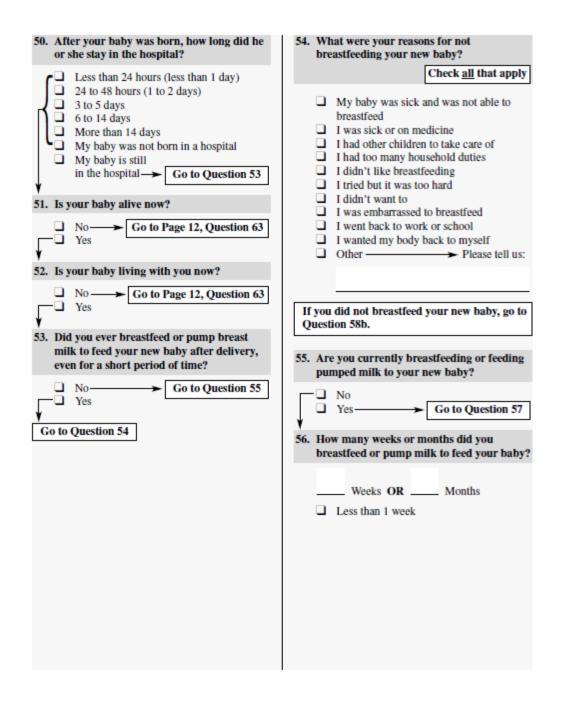
25.	During any of your prenatal care visits, did a doctor, nurse, or other health care worker ask you—	29.	During your most recent pregnancy, wer you told by a doctor, nurse, or other hea care worker that you had gestational diabetes (diabetes that started during th	lth
a.	How much alcohol you were		pregnancy)?	
b.	drinking		□ No □ Yes	
c.	If you were using illegal drugs (marijuana or hash, cocaine, crack, etc.)	30.	30. Did you have any of the following pro during your most recent pregnancy? I each item, circle Y (Yes) if you had the	
d.	If you wanted to be tested for HIV (the virus that causes AIDS)N Y		problem or circle N (No) if you did not.	
e.	If you planned to use birth control after your baby was born N Y	a.	Vaginal bleeding N Kidney or bladder (urinary tract)	Yes Y
26.	At any time during your most recent pregnancy or delivery, did you have a test for HIV (the virus that causes AIDS)?	e a test c. Severe nausea, vo	infection	Y Y
	□ No	d.	Cervix had to be sewn shut	
	Yes I don't know	e. High blood pressure, hypertension (including pregnancy-induced hypertension [PIH]), preeclampsia or toxemia		Y
27.	Have you ever heard or read that taking a vitamin with folic acid can help prevent some birth defects?		or toxemia	Y
	☐ No ☐ Yes		placenta previa)N	Y
28.	During your most recent pregnancy, were you on WIC (the Special Supplemental Nutrition Program for Women, Infants,	h.	or early labor)	Y
	and Children)?	i.	rupture of membranes [PROM])N I had to have a blood transfusionN	Y
	□ No □ Yes	j.	I was hurt in a car accident N	Y

The next questions are about smoking 34. During any of your prenatal care visits, did a doctor, nurse, or other health care worker cigarettes around the time of pregnancy advise you to quit smoking? (before, during, and after). Yes 31. Have you smoked any cigarettes in the past I had quit smoking before my first 2 years? prenatal care visit No-Go to Question 36 I didn't go for prenatal care Yes 35. How many cigarettes do you smoke on an 32. In the 3 months before you got pregnant, average day now? (A pack has 20 cigarettes.) how many cigarettes did you smoke on an 41 cigarettes or more average day? (A pack has 20 cigarettes.) 21 to 40 cigarettes 41 cigarettes or more 11 to 20 cigarettes 21 to 40 cigarettes 6 to 10 cigarettes 11 to 20 cigarettes 1 to 5 cigarettes 6 to 10 cigarettes Less than 1 cigarette 1 to 5 cigarettes I don't smoke now Less than 1 cigarette I didn't smoke then 36. Which of the following statements best describes the rules about smoking inside 33. In the last 3 months of your pregnancy, your home now? how many cigarettes did you smoke on an Check one answer average day? (A pack has 20 cigarettes.) No one is allowed to smoke anywhere 41 cigarettes or more inside my home 21 to 40 cigarettes Smoking is allowed in some rooms or at 11 to 20 cigarettes some times 6 to 10 cigarettes Smoking is permitted anywhere inside my 1 to 5 cigarettes Less than 1 cigarette I didn't smoke then The next questions are about drinking alcohol around the time of pregnancy If you did not smoke during the 3 months (before, during, and after). before you got pregnant with your new baby, go to Question 35. 37. Have you had any alcoholic drinks in the past 2 years? A drink is 1 glass of wine, wine cooler, can or bottle of beer, shot of liquor, or mixed drink. ■ No-Go to Page 8, Question 40

Go to Page 8, Question 38a

38a. During the 3 months before you got pregnant, how many alcoholic drinks did you have in an average week?	Pregnancy can be a difficult time for some women. The next questions are about things that may have happened <u>before</u> and		
14 drinks or more a week 7 to 13 drinks a week 4 to 6 drinks a week 1 to 3 drinks a week Less than 1 drink a week I didn't drink then Go to Question 39a  38b. During the 3 months before you got	40. This question is about things that may have happened during the 12 months before your new baby was born. For each item, circle Y (Yes) if it happened to you or circle N (No) if it did not. (It may help to look at the calendar when you answer these questions.)		
pregnant, how many times did you drink 4 alcoholic drinks or more in one sitting? A sitting is a two hour time span.	a. A close family member was very sick and had to go into the hospital N Y		
☐ 6 or more times ☐ 4 to 5 times ☐ 2 to 3 times ☐ 1 time ☐ I didn't have 4 drinks or more in 1 sitting	b. I got separated or divorced from my husband or partner		
39a. During the <u>last 3</u> months of your pregnancy, how many alcoholic drinks did you have in an average week?	g. I argued with my husband or partner more than usual		
☐ 14 drinks or more a week☐ 7 to 13 drinks a week☐ 4 to 6 drinks a week☐ 1 to 3 drinks a week☐ Less than 1 drink a week☐ I didn't drink☐ Go to Question 40☐	didn't want me to be pregnant N Y		
39b. During the <u>last 3</u> months of your pregnancy, how many times did you drink 4 alcoholic drinks or more in one sitting? A sitting is a two hour time span.	41. During the 12 months before your new baby was born, how often did you feel unsafe in the neighborhood where you lived?		
☐ 6 or more times ☐ 4 to 5 times ☐ 2 to 3 times ☐ 1 time ☐ I didn't have 4 drinks or more in 1 sitting	Always Often Sometimes Rarely Never		

42. During the 12 months before you got pregnant with your new baby, did your husband or partner push, hit, slap, kick, choke, or physically hurt you in any other way?  No Yes	47. When were you discharged from the hospital after your baby was born?  / 20  Month Day Year  I didn't have my baby in a hospital
43. During your most recent pregnancy, did your husband or partner push, hit, slap, kick, choke, or physically hurt you in any other way?	48. Did any of these health insurance plans help you pay for the <i>delivery</i> of your new baby?  Check <u>all</u> that apply
No Yes	<ul> <li>☐ Health insurance from your job or the job of your husband, partner, or parents</li> <li>☐ Health insurance that you or someone else</li> </ul>
The next questions are about your labor and delivery. (It may help to look at the calendar when you answer these questions.)	paid for (not from a job)  Medicaid or LaMoms TRICARE or other military health care SCHIP or LaCHIP
44. When was your baby due?	☐ Other source(s) → Please tell us:
/ / 20 Month Day Year	I did not have health insurance to help pay for my delivery
45. When did you go into the hospital to have your baby?	AFTER PREGNANCY
/ 20 Month Day Year  I didn't have my baby in a hospital	The next questions are about the time since your new baby was born.  49. After your baby was born, was he or she
46. When was your baby born?	put in an intensive care unit?
Month Day / 20 Year	☐ No ☐ Yes ☐ I don't know



Question 58a.

57. This question asks about things that may have happened at the hospital where your new baby was born. For each item, circle Y (Yes) if it happened or circle N (No) if it did not happen.

If your baby was not born in a hospital, go to

	No	Yes
a.	Hospital staff gave me information	
	about breastfeeding N	Y
b.	My baby stayed in the same room	
	with me at the hospital N	Y
c.	I breastfed my baby in the hospitalN	Y
d.	I breastfed in the first hour after	
	my baby was bornN	Y
e.	Hospital staff helped me learn	
	how to breastfeed N	Y
f.	My baby was fed only breast milk	
	at the hospital N	Y
g.	Hospital staff told me to	
	breastfeed whenever my	
	baby wanted N	Y
h.	The hospital gave me a	
	breast pump to use N	Y
i.	The hospital gave me a gift	
	pack with formulaN	Y
j.	The hospital gave me a telephone	
	number to call for help with	
	breastfeedingN	Y
k.	My baby used a pacifier in the	
	hospital N	Y

58a	58a. How old was your new baby the first time he or she drank liquids other than breast milk (such as formula, water, juice, tea, or cow's milk)?				
	_	Weeks OR Months			
		My baby was less than 1 week old My baby has not had any liquids other than breast milk			
58b	he	w old was your new baby the first time or she ate food (such as baby cereal, y food, or any other food)?	•		
		Weeks OR Months			
		My baby was less than 1 week old			
		My baby has not eaten any foods			
		baby is still in the hospital, go to			
P	age 1	2, Question 63.			
Pa	age 1	2, Question 63.	_		
	In v	2, Question 63. hich <i>one</i> position do you <u>most often</u> lay baby down to sleep now?	y		
	In v	hich <i>one</i> position do you <u>most often</u> lay			
	In v	hich <i>one</i> position do you <u>most often</u> lay baby down to sleep now?			
	In v	hich <i>one</i> position do you <u>most often</u> lay baby down to sleep now? Check <u>one</u> answer			
	In v	hich one position do you <u>most often</u> lay baby down to sleep now?  Check <u>one</u> answer  On his or her side			
59.	In v	hich one position do you most often lay baby down to sleep now?  Check one answer  On his or her side On his or her stomach			
59.	In v	hich one position do you <u>most often</u> lay baby down to sleep now?  Check <u>one</u> answer  On his or her side On his or her back			
59.	In v you	hich one position do you most often lay baby down to sleep now?  Check one answer  On his or her side On his or her back On his or her stomach often does your new baby sleep in the e bed with you or anyone else?  Always			
59.	In v you	hich one position do you most often lay baby down to sleep now?  Check one answer  On his or her side On his or her back On his or her stomach  often does your new baby sleep in the e bed with you or anyone else?  Always Often			
59.	In v you	hich one position do you most often lay baby down to sleep now?  Check one answer  On his or her side On his or her back On his or her stomach  often does your new baby sleep in the bed with you or anyone else?  Always Often Sometimes			
59.	In v you	hich one position do you most often lay baby down to sleep now?  Check one answer  On his or her side On his or her back On his or her stomach  often does your new baby sleep in the bed with you or anyone else?  Always Often Sometimes Rarely			
59.	In v you	hich one position do you most often lay baby down to sleep now?  Check one answer  On his or her side On his or her back On his or her stomach  often does your new baby sleep in the bed with you or anyone else?  Always Often Sometimes			
59.	In v you	hich one position do you most often lay baby down to sleep now?  Check one answer  On his or her side On his or her back On his or her stomach  often does your new baby sleep in the bed with you or anyone else?  Always Often Sometimes Rarely			
59.	In v you	hich one position do you most often lay baby down to sleep now?  Check one answer  On his or her side On his or her back On his or her stomach  often does your new baby sleep in the bed with you or anyone else?  Always Often Sometimes Rarely			
59.	In v you	hich one position do you most often lay baby down to sleep now?  Check one answer  On his or her side On his or her back On his or her stomach  often does your new baby sleep in the bed with you or anyone else?  Always Often Sometimes Rarely			

61.	Listed below are some things that describe how your new baby usually sleeps. For each item, circle T (True) if it usually applies to your baby or circle F (False) if it doesn't usually apply to your baby.		64. What are your reasons or your husb or partner's reasons for not doing a to keep from getting pregnant now?  Check all tha  ☐ I am not having sex			anything ?	
a. b. c. d. e.	My new baby sleeps in a crib or portable crib			I want to I don't wa My husba use anyth I don't the I can't pa I am preg	get pregnant ant to use birt and or partner	doesn't v pregnant ( ntrol	sterile)
g.	stuffed toys				hildbirth. vell it		
62.	Was your new baby seen by a doctor, nurse, or other health care worker for a <i>one week</i> check-up after he or she was born?				how ofter nings this	<u>n</u> you way	
	☐ No ☐ Yes			n answer		4	5
Ţ	Are you or your husband or partner doing anything now to keep from getting pregnant? (Some things people do to keep from getting pregnant include not having sex at certain times [natural family planning or rhythm] or withdrawal, and using birth control methods such as the pill, condoms, vaginal ring, IUD, having their tubes tied, or their partner having a vasectomy.)  No Yes Go to Question 65  o to Question 64	Nev	<ul><li>a. 1</li><li>b. 1</li><li>c. 1</li><li>d. 1</li></ul>	Rarely I felt dow I felt hope I felt slov I felt pani		Often or sad	Always

OTHER EXPERIENCES	<ol> <li>At any time during your most recent pregnancy or after delivery, did a doctor,</li> </ol>
The next questions are on a variety of topics.	nurse, or other health care worker talk with you about "baby blues" or postpartum depression?
66. Which of the following statements best describes you during the 3 months before you got pregnant with your new baby?	□ No □ Yes
☐ I was trying to get pregnant☐ I was trying to keep from getting	70. This question is about the care of your teeth during your most recent pregnancy. For each item, circle Y (Yes) if it is true or circle N (No) if it is not true.
pregnant but was not trying very hard  I was trying hard to keep from getting pregnant	a. I needed to see a dentist for a problem
67. Which of the following statements best describes your husband or partner during the 3 months before you got pregnant with your new baby?	c. A dental or other health care worker talked with me about how to care for my teeth and gums Y
Check <u>one</u> answer	If your baby is not alive or is not living with you, go to Page 14, Question 78.
☐ He wanted me to get pregnant ☐ He partly wanted me to get pregnant and partly wanted me not to get pregnant ☐ He didn't consequence the attention	71. Have you ever heard or read about what can happen if a baby is shaken?
<ul> <li>☐ He didn't care one way or the other whether I got pregnant</li> <li>☐ He didn't especially want me to get pregnant</li> </ul>	□ No □ Yes
<ul> <li>He wanted very much for me not to get pregnant</li> </ul>	72. Listed below are some statements about safety. For each thing, circle Y (Yes) if it applies to you or circle N (No) if it does not.
68. How would you describe the time during your most recent pregnancy?  Check one answer	a. My baby was brought home from the hospital in an infant car seat N Y
One of the happiest times of my life A happy time with few problems	b. My baby always or almost always     rides in an infant car seat N Y     c. My home has a working
<ul> <li>A moderately hard time</li> <li>A very hard time</li> <li>One of the worst times of my life</li> </ul>	smoke alarm

77. About how many hours a day, on average, is your new baby in the same room or vehicle with someone who is smoking?
Hours  Less than 1 hour a day  My baby is never in the same room or vehicle with someone who is smoking
The last questions are about the time during the <u>12 months before</u> your new baby was born.
78. During the 12 months before your new baby was born, what was your yearly total
household income before taxes? Include your income, your husband's or partner's income, and any other income you may have
received. (All information will be kept private and will not affect any services you are now getting.)
☐ Less than \$10,000 ☐ \$10,000 to \$14,999 ☐ \$15,000 to \$19,999 ☐ \$20,000 to \$24,999
\$25,000 to \$34,999 \$35,000 to \$49,999 \$50,000 or more
79. During the 12 months before your new baby was born, how many people, including yourself, depended on this income?  People  80. What is today's date?  / 20 Month Day Year

# **Appendix B: Subgroup Analyses**

Q1: Possessed Insurance or Medicaid Coverage during the month prior pregnancy

	% Insurance	95%CI	%Medicaid	95%CI	%Neither	95%CI
Total	46.8	42.7, 50.8	29.1	25.2, 32.9	24.1	20.6, 27.6
White	59.0	53.7, 64.1	17.8	13.6, 21.9	23.2	18.8, 27.6
Black	31.3	24.7, 37.8	45.4	38.1, 52.6	23.2	17.1, 29.2
Other	40.4	26.6, 54.0	24.2	11.9, 36.4	35.4	21.7, 49.0
<20	18.7	10.0, 27.3	71.1	60.9, 81.2	10.2	3.4, 16.8
20-29	43.8	38.4, 49.1	23.8	18.9, 28.5	32.4	27.3, 37.5
30+	71.6	64.3, 78.8	11.6	6.0, 17.0	16.8	10.8, 22.8
<hs< th=""><th>17.5</th><th>10.0, 24.8</th><th>60.8</th><th>51.2, 70.2</th><th>21.8</th><th>13.7, 29.7</th></hs<>	17.5	10.0, 24.8	60.8	51.2, 70.2	21.8	13.7, 29.7
HS	31.1	24.2, 37.9	36.4	29.0, 43.7	32.5	25.5, 39.4
>HS	72.2	67.1, 77.1	8.8	5.5, 11.9	19.1	14.7, 23.4
Married	71.9	66.6, 77.1	8.6	4.9, 12.2	19.5	15.0, 23.9
Other	24.5	19.4, 29.4	47.2	41.3, 53.1	28.3	23.0, 33.6
LBW	41.4	30.5, 52.2	42.6	31.3, 53.8	16.0	8.6, 23.3
NBW	47.5	43.0, 51.8	27.4	23.2, 31.4	25.2	21.3, 28.9

Q3: Multivitamin use at least 4 times a week during the month prior to pregnancy

	% Multivitamin	95% CI
Total	30.4	26.7, 34.0
White	36.3	31.3, 41.2
Black	22.3	16.4, 28.1
Other	31.6	19.4, 43.7
<20	22.5	13.1, 31.9
20-29	25.1	20.6, 29.5
30+	41.9	34.4, 49.3
<hs< td=""><td>26.4</td><td>18.0, 34.7</td></hs<>	26.4	18.0, 34.7
HS	21.7	15.8, 27.6
>HS	39.1	33.7, 44.4
Married	40.1	34.7, 45.5
Other	22.1	17.3, 26.8
Medicaid at Preconception	26.5	19.3, 33.6
<b>Medicaid at Delivery</b>	23.6	19.3, 27.9
Neither	43.0	36.4, 49.4
LBW	33.8	23.6, 44.0
NBW	30.0	26.0, 33.8

	% Prior LBW	95% CI	% Prior PTB	95%CI
Total	12.5	8.7, 16.1	17.8	13.5, 22.0
White	9.1	4.9, 13.1	17.3	11.7, 22.8
Black	17.7	10.5, 24.8	17.4	10.2, 24.4
Other	8.4	0.0, 18.8	23.1	8.0, 38.2
<20	21.9	0.0, 47.2	31.0	1.9, 60.0
20-29	11.9	7.2, 16.6	16.8	11.2, 22.2
30+	12.4	6.3, 18.5	19.5	12.3, 26.5
<hs< th=""><th>8.9</th><th>1.8, 16.0</th><th>22.2</th><th>10.6, 33.6</th></hs<>	8.9	1.8, 16.0	22.2	10.6, 33.6
HS	13.9	6.9, 20.8	16.4	9.2, 23.5
>HS	12.9	7.6, 18.0	17.2	11.4, 22.8
Married	10.1	5.6, 14.5	16.6	11.2, 21.8
Other	15.3	9.2, 21.4	19.3	12.5, 26.0
ът. 32 23				
Medicaid at Preconception	13.9	6.1, 21.5	18.7	10.0, 27.3
Medicaid at	13.9	0.1, 21.0	10.7	10.0, 2/.3
Delivery	13.5	8.7, 18.2	18.6	13.1, 24.0
Neither	8.2	3.3, 13.0	16.1	9.4, 22.8
LBW	28.6	15.1, 41.9	47.0	31.9, 62.1
NBW	10.5	6.7, 14.2	14.3	10.0, 18.5

	% Unintended	95%CI	%Trying	95%CI
Total	55.4	51.4, 59.3	32.7	32.7
White	47.3	42.0, 52.4	41.3	36.1, 46.4
Black	68.0	61.4, 74.6	18.9	13.4, 24.3
Other	47.7	34.5, 60.7	43.5	30.3, 56.6
<20	77.7	68.2, 87.0	16.1	7.8, 24.4
20-29	55.6	50.3, 60.8	32.0	27.1, 36.9
30+	40.5	32.9, 48.0	44.0	36.4, 51.6
<hs< th=""><th>64.0</th><th>54.9, 72.9</th><th>25.4</th><th>17.1, 33.5</th></hs<>	64.0	54.9, 72.9	25.4	17.1, 33.5
HS	62.8	55.7, 69.8	23.1	16.9, 29.2
>HS	45.4	39.9, 50.8	43.5	38.0, 48.9
Married	38.3	32.9, 43.7	51.4	45.8, 57.0
Other	70.0	64.7, 75.2	16.2	11.9, 20.4
ng 1' '1 .				
Medicaid at Preconception	72.4	64.9, 79.7	16.0	9.9, 22.0
Medicaid at	/2.4	04.9, /9./	10.0	9.9, 22.0
Delivery	66.5	61.6, 71.2	19.1	15.1, 23.1
Neither	32.1	25.7, 38.4	59.9	53.3, 66.5
LBW	63.2	52.9, 73.3	34.9	24.5, 45.1
NBW	54.4	50.1, 58.7	32.4	28.4, 36.4

% Using any form of contraception at time of conception<sup>1</sup>

	conception <sup>1</sup>	95%CI
Total		
Total	45.0	39.9, 50.1
White	44.2	37.2, 51.1
Black	45.4	37.2, 53.5
Other	47.1	29.5, 64.6
<20	49.7	36.5, 62.7
20-29	43.4	36.8, 50.0
<b>30</b> +	47.0	36.3, 57.5
_		2 2.27
<hs< th=""><th>33.4</th><th>22.9, 43.7</th></hs<>	33.4	22.9, 43.7
HS	48.3	39.5, 57.1
>HS	49.3	41.7, 56.7
	17.0	1 // 3 /
Married	45.7	37.5, 53.8
Other	44.6	38.0, 51.1
	11.	0-1-170
Medicaid at Preconception	47.2	37.9, 56.3
Medicaid at Delivery	44.8	38.9, 50.6
Neither	45.7	34.7, 56.5
1 Cities	40•/	54.7, 50.5
LBW	40.4	25.0.54.7
NBW		25.9, 54.7
IND W	45.6	40.1, 51.0

<sup>&</sup>lt;sup>1</sup> Among couple not trying to become pregnant

	% Prenatal Care 1st	
	trimester	95%CI
Total	83.6	80.4, 86.7
White	89.0	85.6, 92.2
Black	75.0	68.6, 81.3
Other	89.2	81.0, 97.3
<20	73.9	63.7, 83.9
20-29	84.4	80.3, 88.4
30+	88.6	83.2, 93.9
<hs< th=""><th>78.1</th><th>70.1, 86.0</th></hs<>	78.1	70.1, 86.0
HS	74.5	67.8, 81.0
>HS	93.0	90.1, 95.8
Married	90.7	87.2, 94.2
Other	77.3	72.3, 82.3
Medicaid at Preconception	73.4	65.9, 80.8
Medicaid at Delivery	78.3	73.9, 82.6
Neither	94.3	90.7, 97.8
LBW	83.7	75.2, 92.1
NBW	83.6	80.2, 87.0

	% Prenatal Care	95%CI
Total	79.4528	76.0, 82.8
White	84.5	80.7, 88.3
Black	70.9	64.2, 77.5
Other	85.4	76.4, 94.2
<20	70.3	59.5, 81.0
20-29	80.2	75.8, 84.5
30+	85.2	79.8, 90.5
<hs< th=""><th>75.0</th><th>66.6, 83.3</th></hs<>	75.0	66.6, 83.3
HS	74.4	67.7, 81.0
>HS	85.2	81.2, 89.1
Married	86.2	82.2, 90.1
Other	73.4	68.1, 78.6
Medicaid at		
Preconception	72.9	65.3, 80.5
Medicaid at Delivery	74.1	69.5, 78.7
Neither	91.8	88.1, 95.4
LBW	79.2	70.1, 88.3
NBW	79.5	75.8, 83.1

**Q22: Source of Prenatal Care** 

Q22. Source of Frendam (	%		%Health					
	Hospital	95%CI	Dept.	95%CI	%M.D.	95%CI	%Other	95%CI
		<b>70</b>	- 1	<i>)</i> <b>0</b>		63.2,		70
Total	23.6	20.0, 27.1	5.5	3.5, 7.5	67.1	71.0	3.7	2.1, 5.2
						72.6,		
White	16.7	12.7, 20.6	3.0	1.0, 4.9	77.1	81.5	3.2	1.3, 5.0
				3.7,		49.0,		_
Black	32.3	25.4, 39.2	7.5	11.3	56.3	63.5	3.8	0.9, 6.7
0.1				3.0,		38.6,		
Other	29.2	17.1, 41.2	12.7	22.3	51.9	65.2	6.2	0.0, 12.8
				5.4,		31.8,		
<20	36.2	24.8, 47.4	13.2	20.9	43.4	54.9	7.2	1.1, 13.1
		10 - 00 1			<b>6-</b> .	62.3,		
20-29	24.4	19.7, 29.1	4.7	2.2, 7.0	67.4	72.5	3.5	1.4, 5.4
201		06 10 5	0.0	0.0,	01.1	74.8,		0.0.0.4
30+	14.1	8.6, 19.5	3.2	6.4	81.1	87.2	1.7	0.0, 3.4
				- 0				
<b>-110</b>	00.0	00 0 40 4	0.4	2.8,	45.0	37.2,		10101
<hs< th=""><th>38.9</th><th>29.2, 48.4</th><th>8.4</th><th>13.9</th><th>47.0</th><th>56.7</th><th>5.7</th><th>1.3, 10.1</th></hs<>	38.9	29.2, 48.4	8.4	13.9	47.0	56.7	5.7	1.3, 10.1
HS	00.5	16.1, 28.7	8.8	4.5,	62.8	55.5,	5.0	0.0.04
113	22.5	10.1, 20./	0.0	13.0 0.2,	02.0	70.0	5.9	2.3, 9.4
>HS	17.6	13.3, 21.8	1.9	3.4	79.3	74.7, 83.7	1.2	0.1, 2.2
<b>/113</b>	1/.0	13.3, 21.0	1.9	3.4	/9.3	03./	1,2	0.1, 2.2
				0.0,		71.4,		
Married	18.5	14.0, 23.0	1.2	2.6	76.4	81.2	3.9	1.6, 6.0
Marrica	10.5	14.0, 23.0	1.2	2.0	70.4	52.8,	3.9	1.0, 0.0
Other	28.3	22.8, 33.6	9.4	5.9, 2.9	58.7	64.5	3.6	1.3, 5.8
	_5.5	, 30.0	J· 1	0.7,7	0-17	- 1.0	0.1	0, 0
Medicaid at				5.7,		41.1,		
Preconception	32.8	24.7, 40.8	10.9	16.0	49.7	58.1	6.6	2.2, 11.0
<b>.</b>	0	1.77		5.4,	12.7	56.4,		, ,
<b>Medicaid at Delivery</b>	25.7	21.0, 30.2	8.4	11.3	61.6	66.6	4.4	2.2, 6.5
·				0.0,		73.9,		
Neither	18.0	12.6, 23.3	0.0	0.06	79.5	85.0	2.5	0.3, 4.5
				0.0,		56.5,		
LBW	24.1	14.1, 34.1	4.0	8.3	67.3	78.0	4.6	0.1, 9.0
						62.9,		
NBW	23.6	19.7, 27.3	5.7	3.5, 7.8	67.1	71.3	3.6	1.9, 5.2

	% HIV Test	95%CI
Total	78.3	74.6, 81.8
White	77.7	72.9, 82.3
Black	80.4	74.3, 86.5
Other	71.7	59.1, 84.2
<20	75.6	65.1, 85.9
20-29	78.5	73.7, 83.2
30+	79.3	72.6, 85.9
<hs< th=""><th>84.0</th><th>76.5, 91.5</th></hs<>	84.0	76.5, 91.5
HS	74.7	67.7, 81.5
>HS	78.1	73.1, 83.0
Married	72.8	67.3, 78.2
Other	82.8	78.0, 87.6
Medicaid at		
Preconception	81.1	74.0, 88.1
Medicaid at Delivery	80.3	75.8, 84.7
Neither	73.7	67.3, 80.1
LBW	74.5	63.9, 85.0
NBW	78.7	74.8, 82.5

Q31, Q32, Q37 & Q38a: Cigarette and Alcohol use 3 months prior to pregnancy

	%Smoke		%Drink	
	Cigarettes	95%CI	Alcohol	95%CI
		27.2,		48.5,
Total	31.0	34.7	52.6	56.6
		39.5,		
White	44.7	49.9	66.2	61.2, 71.1
				29.3,
Black	13.9	8.7, 19.0	36.2	43.1
		10.4,		27.7,
Other	21.3	32.1	40.7	53.6
		27.7,		26.9,
<20	38.8	49.7	37.8	48.7
		27.2,		49.0,
20-29	32.1	37.0	54.4	59.7
0.01	24.2	17.3,	-0.0	51.1,
30+	24.0	30.5	58.8	66.4
		. 0		
JIC		35.8,		25.0,
<hs< th=""><th>45.5</th><th>55.1</th><th>34.2</th><th>43.3</th></hs<>	45.5	55.1	34.2	43.3
HS	00.4	26.6,	50.4	43.0,
ns	33.4	40.1	50.4	57.8
>HS	22.5	17.9, 27.0	62.6	57.2, 67.9
<b>&gt;115</b>	22.0	2/.0	02.0	07.9
		22.7		52.6,
Married	27.8	22.7, 32.8	58.3	63.8
Walled	27.0	28.4,	50.5	41.6,
Other	34.0	39.4	47.5	53.3
	0.1	07 1	17 0	000
		29.0,		31.8,
<b>Medicaid at Preconception</b>	37.0	45.0	40.0	48.1
•	G,		·	42.5,
Medicaid at Delivery	36.3	31.4, 41.1	47.7	52.7
		14.5,		57.3,
Neither	19.9	25.3	63.9	70.4
		18.2,		31.2,
LBW	28.4	38.5	42.1	52.9
		27.2,		49.5,
NBW	31.3	35.2	53.9	58.2

	% Ever breastfeed	95%CI
Total	62.7	58.6, 66.7
White	70.2	65.3, 75.1
Black	48.1	40.7, 55.4
Other	81.1	70.4, 91.7
<20	45.8	34.0, 57.5
20-29	61.7	56.3, 67.0
30+	75.6	69.0, 82.2
<hs< th=""><th>42.3</th><th>32.7, 51.8</th></hs<>	42.3	32.7, 51.8
HS	58.4	50.9, 65.9
>HS	75.7	70.8, 80.6
Married	77.9	73.1, 82.7
Other	49.2	43.1, 55.1
Medicaid at		
Preconception	41.3	32.9, 49.5
Medicaid at Delivery	54.7	49.4, 59.9
Neither	81.1	75.6, 86.5
LBW	55.0	42.9, 67.0
NBW	63.5	59.2, 67.8

Q59, Q60, Q62: Well baby check-up and current sleeping practices

	% Well baby check- up 1st		%Engage		% Never Bed	
	week	95%CI	Sleep"	95%CI	Sharing	95%CI
		93.8,	_	56.0,		26.9,
Total	95.5	97.1	60.1	64.2	30.7	34.4
		92.8,		59.5,		36.6,
White	95.1	97.4	64.7	69.7	41.9	47.1
	70	92.9,	• /	46.4,	. ,	7.2,
Black	95.8	98.6	53.9	61.3	12.1	16.9
	, ,	92.2,		46.2,		27.3,
Other	96.7	100.0	59.8	73.3	40.8	54.2
		92.2,		38.6,		7.0,
<20	96.3	100.0	50.4	62.1	14.7	22.4
	, ,	93.3,		54.4,	• /	27.8,
20-29	95.5	97.6	59.9	65.2	32.9	37.9
		92.6,		56.0,		26.3,
30+	95.8	98.8	63.6	71.2	33.7	41.0
		89.9,		43.8,		17.3,
<hs< th=""><th>94.4</th><th>98.7</th><th>53.7</th><th>63.4</th><th>25.7</th><th>33.9</th></hs<>	94.4	98.7	53.7	63.4	25.7	33.9
		95.7,		46.0,		23.9,
HS	97.8	99.8	53.7	61.3	30.9	37.8
		91.6,		62.9,		27.4,
>HS	94.3	96.9	68.2	73.4	32.7	37.8
		92.6,		62.2,		34.1,
Married	95.1	97.5	67.6	72.9	39.7	45.2
_		93.5,		47.6,		17.5,
Other	95.9	98.1	53.6	59.6	22.4	27.3
Medicaid at		93.0,		45.0,		14.0,
Preconception	96.3	99.4	53.6	62.1	20.8	27.5
		92.3,		50.7,		21.0,
<b>Medicaid at Delivery</b>	94.6	96.8	56.0	61.2	25.6	30.0
ar •.1		94.9,	60	61.9,		33.6,
Neither	97.2	99.4	68.4	74.8	40.2	46.8
		_				_
		98.9,		39.3,		18.2,
LBW	99.4	99.8	51.6	63.8	28.9	39.5
		93.2,		56.7,		26.8,
NBW	95.1	96.9	61.1	65.4	30.9	34.8

	% No Postpartum Contraception	95%CI
Total	13.3	10.4, 16.0
White	11.9	8.4, 15.3
Black	13.3	8.3, 18.2
Other	22.0	10.8, 33.0
<20	19.3	10.0, 28.6
20-29	10.1	6.9, 13.2
30+	14.5	9.1, 19.8
<hs< th=""><th>17.3</th><th>9.8, 24.6</th></hs<>	17.3	9.8, 24.6
HS	12.0	7.3, 16.7
>HS	12.3	8.6, 16.0
Married	12.4	8.7, 16.0
Other	14.1	9.9, 18.2
36 II II .		
Medicaid at Preconception	14.77	8.6, 20.7
Medicaid at Delivery	14.7 13.6	
Neither	13.0	10.1, 17.1
Neither	12.0	7.5, 16.3
LBW	19.2	10.6, 27.6
NBW	12.6	9.6, 15.5
11111	12.0	9.0, 13.3

**Q70:** Maternal dental care during pregnancy

%							
	Needed		% Went		Spoke		
	a		to a		to a		
	dentist	95%CI	dentist	95%CI	dentist	95%CI	
	delitist	27.1,	<u>ucirtist</u>	36.7,	<del>uciitist</del>	38.7,	
Total	31.0	34.9	40.8	44.8	42.9	46.9	
	0_11	01.7	10.0	1111		10.7	
		24.8,		40.1,		35.8,	
White	29.7	34.4	45.4	50.5	41.1	46.2	
· · · · · · · · · · · · · · · · · · ·	-9.7	29.2,	דיטד	29.0,	7111	38.0,	
Black	36.4	43.5	36.2	43.3	45.5	52.8	
	94.4	6.2,	3	20.1,	70.0	30.2,	
Other	15.9	25.5	32.7	45.1	43.7	57.0	
	0.7	0.0	<b>3</b> ,,	10	10-7	0,	
		24.1,		26.8,		42.8,	
<20	35.3	46.4	38.1	49.2	54.5	66.0	
1=0	33.3	25.7,	50.1	30.4,	JT-J	36.0,	
20-29	30.9	35.9	35.6	40.7	41.4	46.6	
,	0-17	23.2,	30.4	47.0,	11	31.8,	
30+	30.6	37.8	54.8	62.4	39.5	47.1	
	Ü	0,	01	•	0,0	17	
		27.5,		24.1,		38.7,	
<hs< th=""><th>37.1</th><th>46.5</th><th>33.3</th><th>42.5</th><th>48.5</th><th>58.3</th></hs<>	37.1	46.5	33.3	42.5	48.5	58.3	
	5/.1	29.4,	33.3	28.8,	40.0	32.7,	
HS	36.7	43.9	36.1	43.3	40.2	47.6	
	90.7	18.9,	50.1	42.4,	75.2	36.9,	
>HS	23.8	28.6	48.0	53.5	42.5	48.0	
	0.1			00.0	1 0		
		23.1,		42.3,		37.0,	
Married	28.4	33.5	48.0	53.6	42.7	48.3	
		27.6,	10.0	28.7,	1/	37.2,	
Other	33.3	38.9	34.4	40.1	43.2	49.1	
	33 3	0 )	<b>0.</b> .	•	10	.,	
Medicaid at		26.1,		28.1,		37.1,	
Preconception	34.2	42.2	36.5	44.7	45.6	53.9	
F	01	31.4,	0 - 0	31.0,	10.	36.0,	
Medicaid at Delivery	36.4	41.4	36.0	41.0	41.2	46.2	
•	0 1	13.8,	o o	43.5,	•	39.1,	
Neither	19.4	24.8	50.4	57.1	46.0	52.7	
		•		<u>.</u>		<i>.</i>	
		26.6,		28.3,		36.2,	
LBW	37.9	49.2	39.5	50.5	47.9	59.5	
	0, 9	26.1,	0,0	36.6,	1, 9	37.9,	
NBW	30.3	34.3	41.0	45.3	42.3	46.6	
			•			•	

Q72b/c & Q77: Infant health and safety precautions

	% Ride in		% Home		% Infant Exposed	
	Infant		has		to	
	Car		Smoke		Tobacco	95%C
	Seat	95%CI	Alarm	95%CI	Smoke	<u>I</u>
Total	99.8	99.4, 100.0	86.1	83.1, 89.1	8.2	5.8, 10.5
10141	99.0	99.4, 100.0	00.1	09.1	0,2	10.5
				83.6,		5.5,
White	100.0	99.9, 100.0	87.3	90.9	8.7	11.7
			, 0	79.2,	,	4.1,
Black	99.5	98.5, 100.0	84.7	90.0	8.5	12.8
0.1		100.0,100.	•	75.1,		0.0,
Other	100.0	0	85.4	95.6	4.4	9.2
400	00.0	00 7 100 0	60 4	57·3,	11.0	3.7,
<20	99.9	99.7, 100.0	68.4	79.4 84.9,	11.2	18.6 5.0,
20-29	99.7	99.0, 100.0	88.4	91.8	8.2	11.3
	7,7-1	,,,,,,,,,,,,,,,,,,,,,,,,,,,,,,,,,,,,,,,	33.1	85.7,		2.6,
30+	100.0	99.9, 100.0	90.7	95.6	6.3	9.8
				66.7,		5.7,
<hs< th=""><th>100.0</th><th>99.9, 100.0</th><th>75.5</th><th>84.1</th><th>12.5</th><th>19.2</th></hs<>	100.0	99.9, 100.0	75.5	84.1	12.5	19.2
110	100.0	000000	0= 4	82.0,	0.0	4.7,
HS	100.0	99.9, 100.0	87.1	92.0 86.9,	9.2	13.5
>HS	99.6	98.8, 100.0	90.4	93.7	5.6	3.0, 8.1
, 110	99.0	90.0, 100.0	90.4	90.7	J.0	0.1
				84.7,		2.4,
Married	100.0	99.9, 100.0	88.5	92.3	5.2	7.9
		_		79.4,		7.2,
Other	99.6	98.9, 100.0	84.0	88.4	11.0	14.7
36 11 11 .						
Medicaid at	00.0	00 0 100 0	90.4	75.7,	10.0	6.9,
Preconception	99.3	98.0, 100.0	82.4	88.9 79.6,	13.0	19.0 7.1,
Medicaid at Delivery	99.7	99.1, 100.0	83.6	87.5	10.4	13.6
Micurcara at 2 cm ory	<i>99•</i> /	99.1, 100.0	0,10	86.8,	10.4	0.9,
Neither	100.0	99.9, 100.0	91.0	95.0	3.4	5.9
				78.2,		0.0,
LBW	97.8	94.1, 100.0	87.0	95.7	6.5	12.9
NIDYAT	100.0	100.0,100.	06.	82.9,	0 .	5.8,
NBW	100.0	0	86.1	89.2	8.4	10.9

# **Appendix C: 2008 Response Rates**

	%	%
Stratum	Responding (Unweighted)	Responding (Weighted)
Very Low Birth Weight,		
Urban	53.1	53.1
Very Low Birth Weight,		
Rural	51.9	52.0
Low/Normal Birth Weight, Urban	49.2	49.1
Low/Normal Birth Weight, Rural	56.6	56.6
Overall	52.7	52.6

Characteristic	#Sampled	Respondents	% Response (Unweighted)	% Response (Weighted)
Overall	1792	944	52.7	52.6
	, ,	711	<u> </u>	
White	791	492	62.2	61.0
Black	854	380	44.5	42.9
Other	143	71	49.7	48.8
<20	278	139	50.0	51.1
20-29	1072	534	49.8	49.7
30+	442	271	61.3	60.4
<hs< td=""><td>428</td><td>191</td><td>44.6</td><td>42.8</td></hs<>	428	191	44.6	42.8
HS	589	286	48.6	49.3
>HS	771	466	60.4	59.8
Married	742	449	60.5	60.1
Other	1045	494	47.3	46.6
No prev. live births	807	442	54.8	55.3
1+ prev. live births	980	501	51.1	50.8
Hispanic	94	44	46.8	46.4
Non- Hispanic	1693	898	53.0	53.1